Helping You Today So You Succeed Tomorrow



Expanding Your Job Search with Ticket to Work


Date:

Wednesday, February 22, 2023

Time:

3 – 4:30 p.m. ET

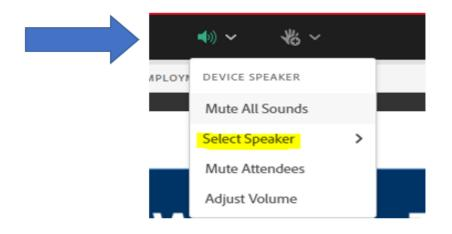






Accessing Today's Webinar (Slide 1 of 3)

You can manage your audio using the audio option at the top of your screen (it will look like a speaker). In the dropdown menu, choose **Select Speaker** to select the applicable audio option.

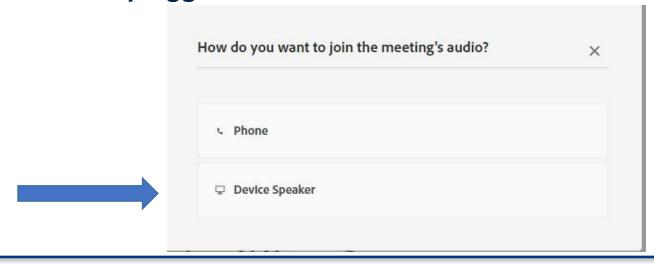




Accessing Today's Webinar (Slide 2 of 3)

All attendees will be muted.

- Select an option to How do you want to join the meeting's audio?
 - The Device Speaker will enable the sound to be broadcast through your computer. Make sure your speakers are turned on or your headphones are plugged in.





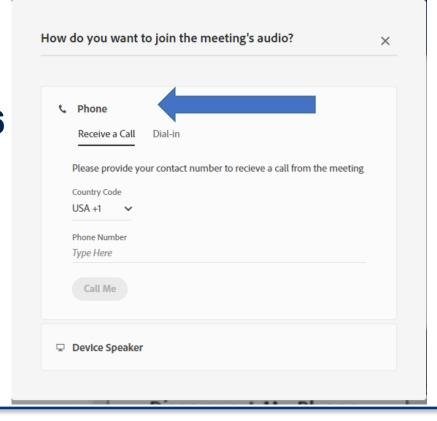
Accessing Today's Webinar (Slide 3 of 3)

If you do not have sound capabilities on your computer or

prefer to listen by phone, dial:

Toll-free number: **1-800-832-0736**

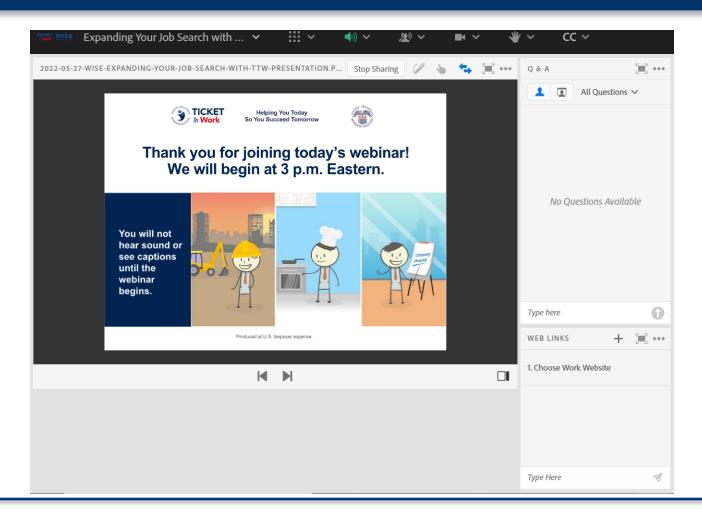
Access code: 4189148#







Adobe Connect Platform





Adobe Connect Accessibility User Guide

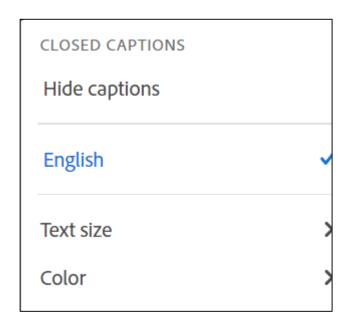
If you need assistance navigating Adobe
Connect, use the
Accessibility User
Guide complete with a list of controls.

New Keyboard Shortcuts	
CTRL + M	Toggle Microphone on (locked) or off.
CTRL + UP ARROW	Toggle Raise Hand Status.
CTRL + .	Toggle Full Screen Mode. Applies to currently selected Share Pod.
CTRL + '	Promote to Host. Requires selected attendee(s) in the Attendee List.
CTRL +]	Demote to Participant. Requires selected attendee(s) in the Attendee List.
CTRL + /	Promote to Preesenter. Requires selected attendee(s) in the Attendee List.
CTRL+,	Start/Stop Recording (toggle). For Start, brings up the Start Recording Dialog.
CTRL + \	End Meeting. Brings up the End Meeting Dialog.
CTRL + [Start/Stop Desktop Sharing. Applies to currently selected Share Pod.
CTRL + SPACE	Opens up left most menu for keyboard navigation.



Captioning

- Real-time captioning is provided during this webinar.
- The captions can be found in the Captioning pod, which appears below the slides.
- As a participant, you can show or hide the caption display, and you can change text size and choose text color combinations to best meet your vision requirements.



You can also access captioning online.



American Sign Language (ASL)

 If you're fluent in ASL and would like support during today's webinar, use our <u>ASL User Guide</u>, which provides instructions to connect with an interpreter through the Federal Communications Commission (FCC) Video Relay Service (VRS).





Questions and Answers (Q&A)

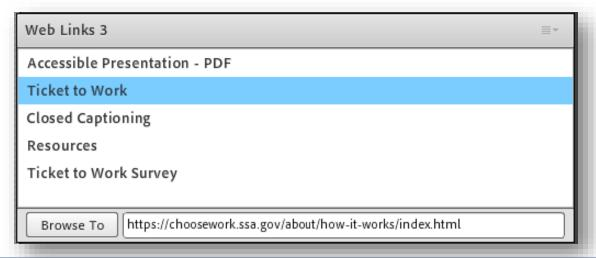
- For Q&A: Please use the Q&A pod to submit any questions you have during the webinar, and we will direct the questions accordingly during the Q&A portion.
- If you are listening by phone and not logged in to the webinar, you may also ask questions by emailing them to webinars@choosework.ssa.gov.





Webinar Online Resources

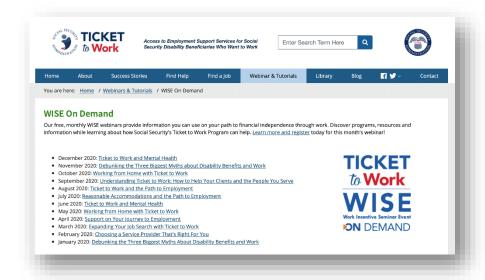
- Please use the Web Links pod to find the resources presented during today's webinar.
- If you are listening by phone and not logged in to the webinar, you may email <u>webinars@choosework.ssa.gov</u> for a list of available resources.





Archived Events

Please note: This webinar is being recorded, and the archive will be available within 2 weeks through WISE on Demand.





Technical Assistance

If you experience any technical difficulties during the webinar, please use the **Q&A pod** to send a message, or you may email webinars@choosework.ssa.gov.





Presentation Team

Derek Shields, Ticket Program Manager

Raymond A. Cebula, III, J.D., Cornell University



Welcome!

Thank you for joining us! Today, we'll discuss how Social Security's Ticket to Work (Ticket) Program can help you and answer questions related to:

- Social Security's Ticket Program
- Your Employment Team
- Section 503 for Federal Contractors
- Federal Employment Schedule A
- Apprenticeships



Objectives

At the close of today's webinar, you will:

- Better understand the Ticket Program
- Know your employment team
- Understand how Section 503 opens opportunities for you
- · Identify how Schedule A can help you in your job search
- Know if an apprenticeship is right for you
- Become familiar with additional job search resources





Social Security Disability Benefits Programs



Social Security Disability Insurance (SSDI)



Supplemental Security Income (SSI)



Starting the Journey

Only you can decide if work is the right choice for you.





Sign Up for a my Social Security Account

- Your personal my Social Security account through Social Security gives
 you secure access to information based on your earnings history and
 interactive tools tailored to you.
- With a personal my Social Security account, you can access your earnings history and benefits information, request a replacement Social Security card, get a proof of income letter, estimate and apply for benefits, and more.

How to create a my Social Security account

To create an account, you must:

Be at least 18 years of age

Have a Social Security number

Have a valid U.S. mailing address

Have an email address



Why Choose Work?

Earning a living through employment is not something everyone can do, but it may be **right for you**. Once people understand the many **free services and supports** available to them, they often find that the rewards far outweigh the risks.





What Is the Ticket to Work Program? (Slide 1 of 2)

The Ticket to Work Program

- Is a free and voluntary Social Security program
- Offers career development for people ages 18 through 64 who receive Social Security disability benefits and want to work





What Is the Ticket to Work Program? (Slide 2 of 2)

The Ticket to Work Program connects you with **free employment services** to help you:

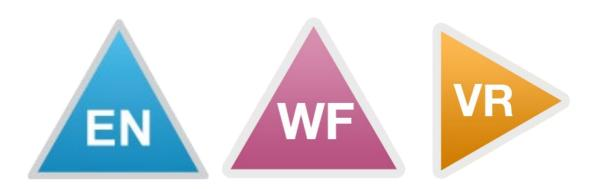
- Decide if working is right for you
- Prepare for work
- Find a job
- Succeed at work





How Does the Ticket Program Work?


If you decide to participate, you may choose to receive services from authorized Ticket to Work service providers like **Employment Networks** (EN) or your **State Vocational Rehabilitation** (VR) **agency**.





Employment Networks (EN)

An EN is a private or public organization that has an agreement with Social Security to provide **free employment support services** to people who are eligible for the Ticket Program.



 Many state public workforce systems, such as American Job Centers, are Workforce ENs.



How Can Working with an EN Help You?

Services and supports are designed to help you on the path to financial independence through work and can include helping you to:

- Identify your work goals
- Write and review your resume
- Prepare for interviews
- Request reasonable accommodations
- Receive benefits counseling





State Vocational Rehabilitation (VR) Agency

A State VR agency provides a wide variety of services to help people with disabilities return to work, enter new lines of work, or enter the workforce for the first time. A State VR agency can offer benefits counseling and may also be able to help you with:

- Vocational rehabilitation
- Training and education

Some states have separate VR agencies that serve individuals who are blind and visually impaired.



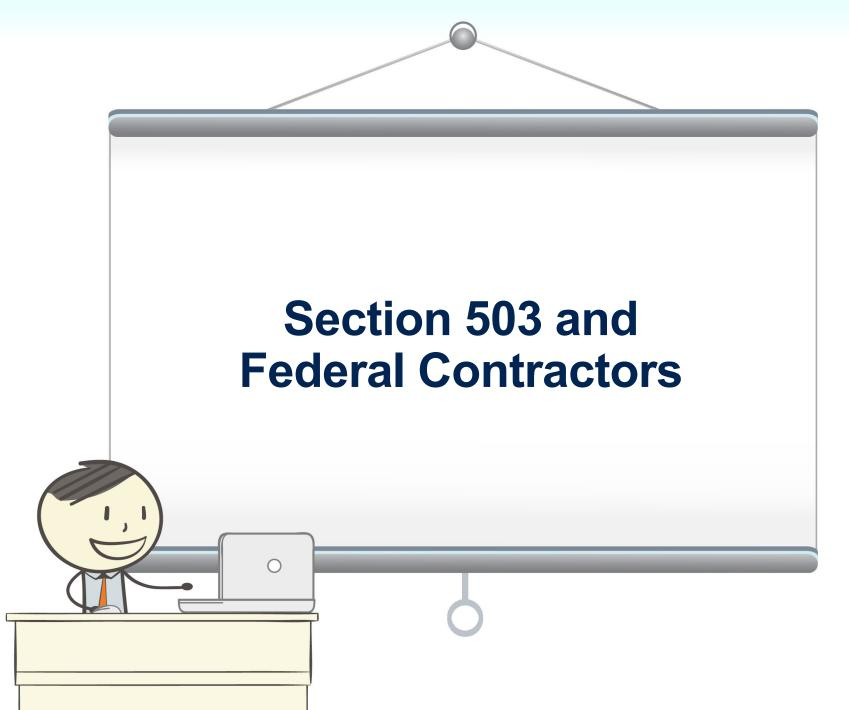
What Are Work Incentives?

Work Incentives are special Social Security rules and programs that allow you to:

- Receive training for new skills
- Improve the skills you already have
- Pursue your education
- Try different jobs
- Start a career
- Gain confidence







What Is Section 503?

- Part of the Rehabilitation Act of 1973 that helps create job opportunities for people with disabilities
- Prohibits federal contractors/subcontractors from discriminating against people with disabilities
- Requires affirmative action in recruiting, hiring, training, promoting, and retaining people with disabilities





What Are Section 503 Provisions?

- Allows you to voluntarily self-identify as a person with a disability before being offered a job
- Requires contractors to invite employees to self-identify as an individual with a disability every 5 years
- Establishes a 7% utilization goal for contractors hiring/retaining workers with disabilities
 - Contractors must develop a plan to address any issues preventing their success in meeting this goal



Angel's Story (Slide 1 of 2)

A Ticket to Work Success Story

Angel suffered from neck and back injuries after 2 tours of duty with the U.S. Air Force. His willingness to identify as an individual with a disability was an asset during the hiring process. With help from his Ticket Program service provider, he received free benefits counseling, information about Work Incentives, and reasonable accommodations to help him succeed.

Angel's Success Story

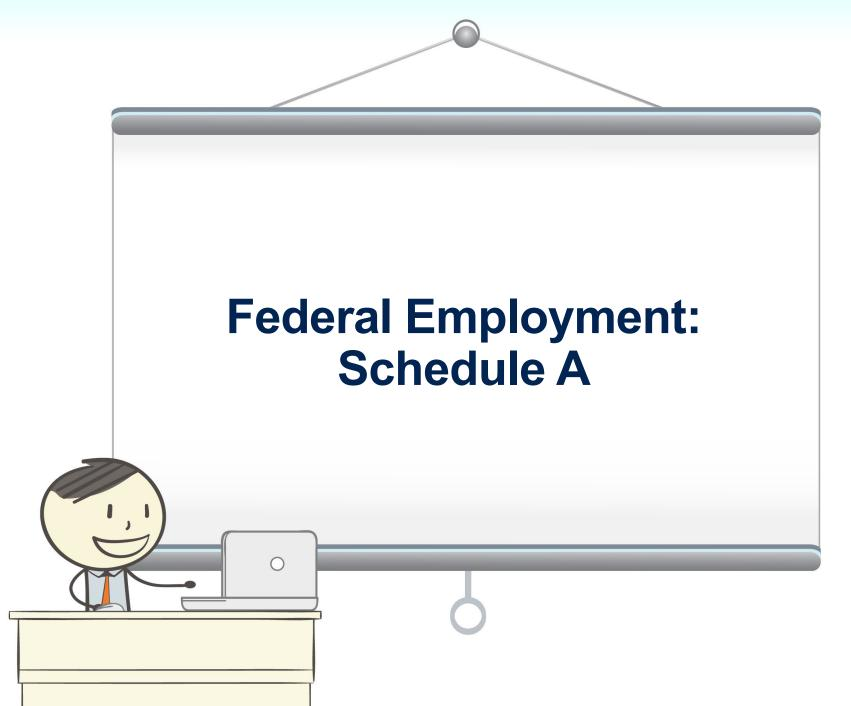


Angel's Story (Slide 2 of 2)

"Being back at work has had a positive impact in so many areas of my life," Angel reflects. "I've been able to [show] my children the rewards that can go with perseverance and resilience. The job has helped me build confidence, maintain good mental health, and regain a sense of accomplishment... all vital for the next chapter in our lives."

Angel





What Is Schedule A?

- If you're a person with a disability, you can apply and compete for any Federal Government job for which you are eligible and meet the qualifications; but you also may be eligible for a special hiring authority.
- Schedule A refers to a special hiring authority that gives Federal
 agencies an optional way to hire people with disabilities.
- Applying under Schedule A offers an exception to the traditional competitive hiring process. You can apply for jobs using Schedule A if you are a person with an intellectual disability, a severe physical disability, or a psychiatric disability.



What Are Schedule A Requirements?

- To be eligible for Schedule A, you must provide a "proof of a disability" letter stating that you have an intellectual disability, severe physical disability, or psychiatric disability.
- You can get this letter from:
 - Your doctor
 - A licensed medical professional
 - A licensed vocational rehabilitation specialist
 - Any federal, state, or local agency that issues or provides disability benefits
- Sample Schedule A letters



How Do I Know a Job Is Open to Individuals With a Disability?

- Visit <u>USAJOBS</u>.
- In the job announcement, look for the This job is open to section. When a job is open to Individuals with a disability, you'll see this icon:
 - There may be other groups listed that can also apply.
- You can also select the Individuals with disabilities filter in the search function. Your results will display all jobs open to individuals with disabilities.



What Is a Selective Placement Program Coordinator?

- Selective Placement Program Coordinators (SPPC) help agencies recruit, hire, and accommodate people with disabilities.
- If you are a person with a disability and interested in a job opportunity, contact the agency using the **SPPC Directory**.



What Are My Next Steps?

- If you're interested in Schedule A, get a letter to document your disability
- Update your resume with skills, abilities, and references
- Contact the agency's SPPC
- If you'd like additional assistance, contact the Ticket to Work Help Line at 1-866-968-7842 or 1-866-833-2967 (TTY) to get a list of service providers who can help you, or





Jesus's Story (Slide 1 of 2)

A Ticket to Work Success Story


Jesus was born with spina bifida and spent most of his childhood using a wheelchair or crutches. With help from his Ticket Program Employment Network, he received benefits counseling and Work Incentives information, developed an Individual Work Plan (IWP), and received resume writing and job lead support to transition in his career. Jesus qualified for Schedule A, allowing his employer to avoid the long and competitive hiring process.

Jesus's Success Story




Jesus's Story (Slide 2 of 2)

"Work has helped me expand my social circles and my support network as well. I am very happy knowing that I can be independent, achieve the goals I set for myself, and I'm more confident every day. The Ticket to Work Program... the help I received through it... helped me find my way to work at my own pace, and I'm grateful for that."



Jesus





What Is an Apprenticeship?

- Is a training program combining work with learning and training, both on and off the job
- Combines the development of theoretical knowledge regarding a particular occupation or range of occupations with practical experience gained from doing the job





What Is the Value of an Apprenticeship?

- Apprenticeships offer a way into an industry.
- They are real jobs with paid salaries.
- An experienced worker will mentor you.
- Opportunities may exist to advance in your chosen career.





What Are the Educational Benefits of Apprenticeships?

- Gain a variety of job-specific and transferable skills.
- Use apprenticeship as a pathway to college.
- Earn college credit or even a bachelor's degree.
- Earn a credential upon completion.



Questions?







Job Posting and Apprenticeship Resources

- American Job Centers (AJCs)
- USA Jobs
- Federal Agency Websites
- Apprenticeship.gov
- Apprenticeship.gov Job Finder





Need Help Finding a Job?

- Check out our <u>Find A Job</u> page!
- Get started on your job search and connect with a Ticket Program service provider along the way!
- Connect with resources that can help you advance your employment journey.



How Do You Find a Service Provider?

 If you're ready to find a service provider, visit the <u>Find Help</u> page.

- Search by:
 - ZIP code
 - Services offered
 - Disability type
 - Languages spoken
 - Provider type (EN, Workforce EN, VR, WIPA, or PABSS)
- Or call the Ticket to Work Help Line for a list of service providers at 1-866-968-7842 or 1-866-833-2967 (TTY) Monday – Friday 8:00 am – 8:00 pm ET



PABSS

Additional Questions?





How to Get Started

Social Security's Ticket to Work Program has a variety of service providers and other resources ready to help you get started.

Call the Ticket to Work Help Line:

- 1-866-968-7842
- 1-866-833-2967 (TTY)

Visit: choosework.ssa.gov

Connect:

Visit the **Choose Work! Contact page** to find us on social media and subscribe to blog and email updates.






Opt-In to Receive Text Messages

- Get advice, encouragement, and read stories about people who achieved financial independence with help from the Ticket to Work Program.
- If you're interested in receiving text messages from the Ticket Program, please text TICKET to 474747. Standard messaging rates may apply.



Ticket to Work Mail

- If you need to contact Social Security's
 Ticket to Work Program, managed by the
 Social Security Administration's Office of
 Employment Support, we ask that you do so
 electronically instead of by postal mail.
- Our email address is support@choosework.ssa.gov. Remember, do not include personally identifiable information in your email!
- You may also contact the Ticket to Work
 Help Line at 1-866-968-7842 or 1-866-8332967 (TTY) Monday through Friday, 8 a.m.
 to 8 p.m. ET.





Join Us for Our Next WISE Webinar!



How Will Work Affect My Social Security Disability Benefits?

Date: Wednesday, March 22, 2023

Time: 3 – 4:30 PM ET

Register online

or call 1-866-968-7842 or 1-866-833-2967 (TTY)



Tell Us What You Think!

Please remember to take our webinar survey!

A link will pop up after the webinar or visit the WISE Webinar Survey.



